# PEDESTAL AND BENCH TOP INSTALLATION INSTRUCTIONS

## **General Instructions**

- 1. Check material received against the packing list. First, check the number of packages received and then check the contents of each package.
- 2. Check the material received for damage. If damage has occurred, secure a "damage notation" from the carrier
- 3. Identify each part as it is unpacked and put like parts together as close as possible to the working area where they are to be assembled.
- 4. Be careful to use the correct hardware as specified in the assembly instructions.

### **CAUTION**

In the interest of safety, all lockers must be securely anchored to the floor and/or wall. For safety, handle all components carefully and wear work gloves when assembling lockers. Install all units plumb and tighten all hardware securely. Retain instruction for future reference.

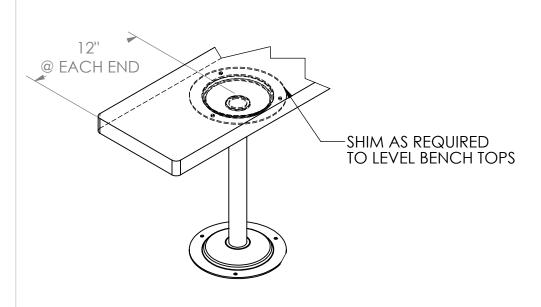


Toll Free: 866-566-0500

Info@Hallowell-List.com

#### **GENERAL ASSEMBLY FOR PEDESTALS**

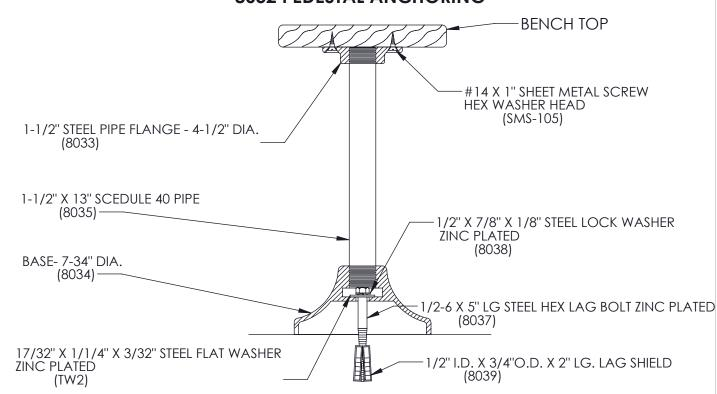
USING THE PEDESTAL AS A TEMPLATE, LOCATE CENTERS. DRILL 3/16" HOLES AND ATTACH WITH THE SCREWS PROVIDED. FLOOR ANCHORS ARE PROVIDED BY THE INSTALLER. RECOMMENDED HILTI ALUMINUM HIT ANCHORS CAT. NO. 5400192 OR 1/4" X 2" TAP-COM.



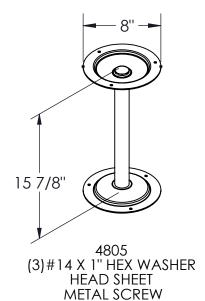
#### PEDESTAL ARRANGEMENT

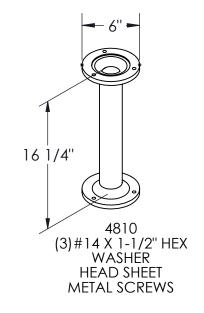
ALL PEDESTALS TO BE LOCATED 12" FROM EACH END WITH A MAXIMUM OF 6'0" SPACING.
ON BENCH LENGTHS GREATER THAN 8'0", (3) PEDESTALS ARE REQUIRED.

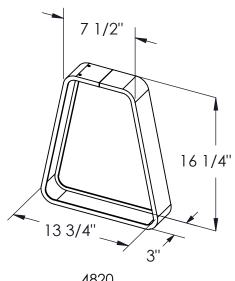
#### 8032 PEDESTAL ANCHORING



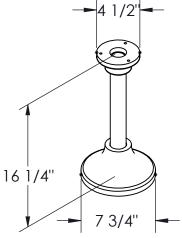
### PEDESTAL TO BENCH TOP ATTACHMENT HARDWARE



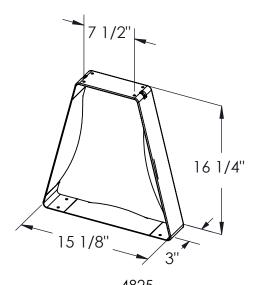








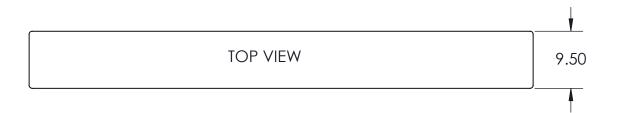
8032 (3)#14 X 1-1/2" HEX WASHER HEAD SHEET METAL SCREW

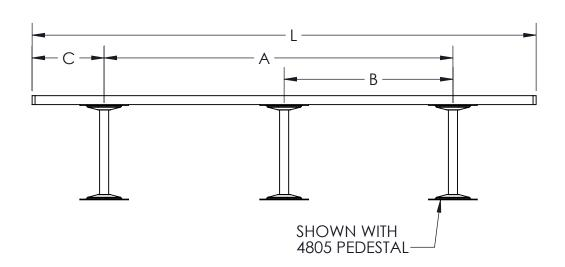


4825 (4)#14 X 1" HEX WASHER HEAD SHEET METAL SCREW

NOTE: FLOOR ANCHORS SUPPLIED BY OTHERS

# BENCHES & TOPS WOOD

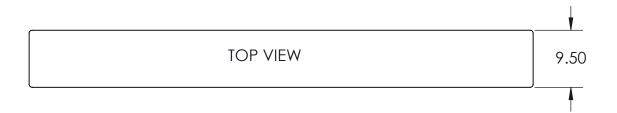


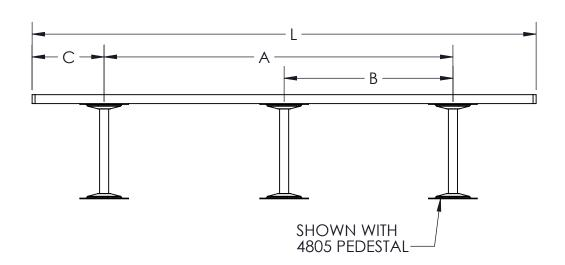


QTY. OF PEDESTALS				
3 FT.	2			
4 FT.	2			
5 FT.	2			
6 FT.	2			
7 FT.	2			
8 FT.	2			
9 FT.	3			
10 FT.	3			
11 FT.	3			
12 FT.	3			
13 FT.	3			
14 FT.	3			
15 FT.	4			

LENGTH	L	А	В	С
3 FT.	36"	24"	Х	6"
4 FT.	48"	32"	Х	8"
5 FT.	60"	40''	Х	10"
6 FT.	72"	48"	Х	12"
7 FT.	84"	60''	Х	12"
8 FT.	96"	72"	Х	12"
9 FT.	108"	84"	42"	12"
10 FT.	120"	96"	48"	12'
11 FT.	132"	108"	54"	12"
12 FT.	144"	120"	60''	12"
13 FT.	156"	132"	66"	12"
14 FT.	168"	144"	72"	12"
15 FT.	180"	156"	52"	12"

# BENCHES & TOPS PHENOLIC





QTY. OF PEDESTALS				
3 FT.	2			
4 FT.	2			
5 FT.	2			
6 FT.	3			
7 FT.	3			
8 FT.	3			
9 FT.	4			
10 FT.	4			
11 FT.	4			
12 FT.	4			

LENGTH	L	Α	В	С
3 FT.	36"	20''	Х	8"
4 FT.	48"	32"	Х	8"
5 FT.	60''	40''	Χ	10"
6 FT.	72"	52"	26"	10"
7 FT.	84"	64"	32"	10"
8 FT.	96"	76"	38"	10"
9 FT.	108"	90''	30"	9''
10 FT.	120"	102"	34"	9''
11 FT.	132"	108"	36"	12"
12 FT.	144"	120"	40''	12"