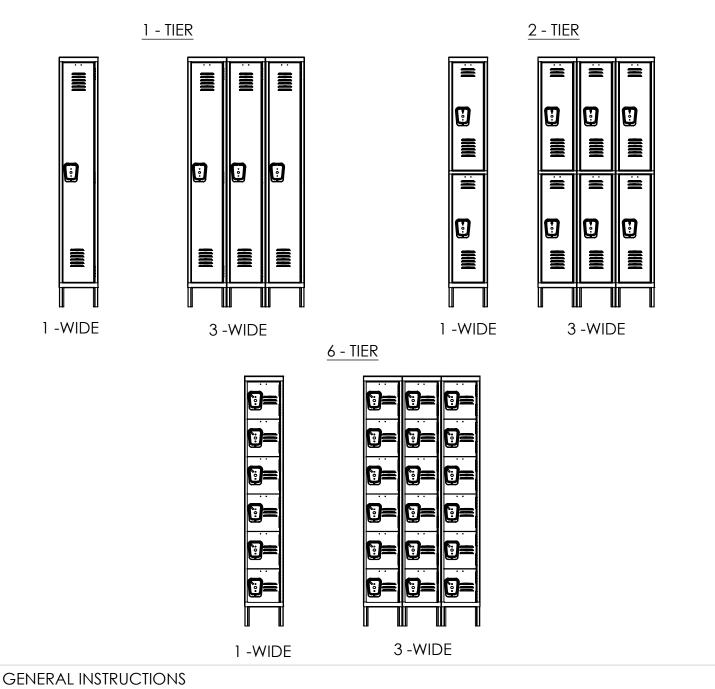
## **STAINLESS STEEL LOCKERS**



1. Check material received against the packaging list. First check the number of packages recieved and then check the contents of each package.

2. Check material recieved for damage. If damage has occured, secure a "damage notation" from the carrier.

3. Identify each part as it is unpacked and put like parts together as close as possible to the working area in which they are to be assembled.

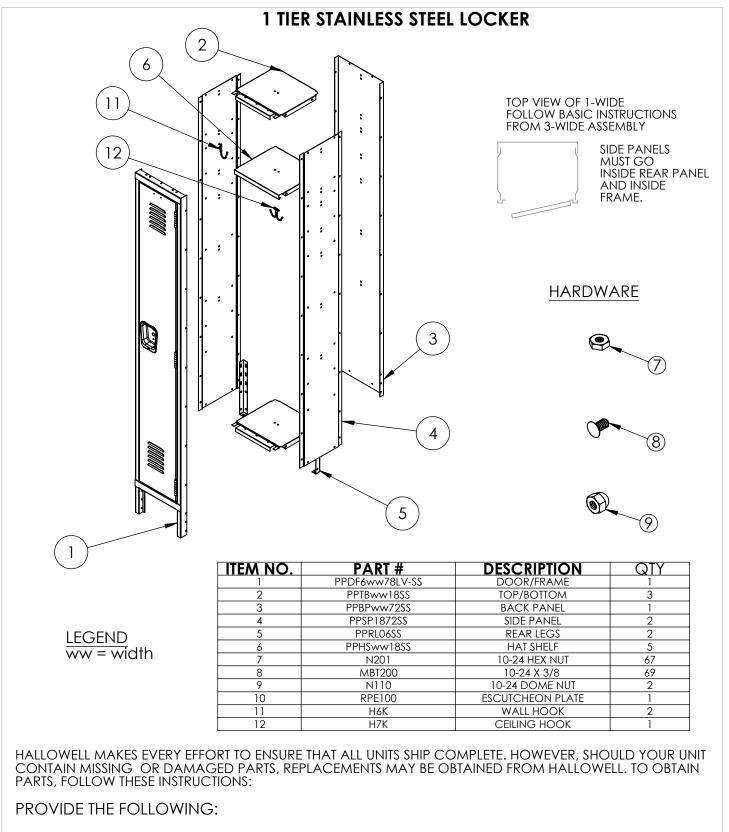
4. Be careful to use the correct hardware as specified in the assembly instructions.

5. Items with suffix (xx) are available options.

CAUTION IN THE INTEREST OF SAFETY, ALL LOCKERS MUST BE SECURELY ANCHORED TO THE FLOOR AND/OR WALL. FOR SAFETY, HANDLE ALL COMPONENTS CAREFULLY AND WEAR WORK-GLOVES WHEN ASSEMBLING LOCKERS. INSTALL ALL UNITS PLUMB AND TIGHTEN ALL HARDWARE SECURELY. RETAIN INSTRUCTIONS FOR FUTURE REFERENCE.



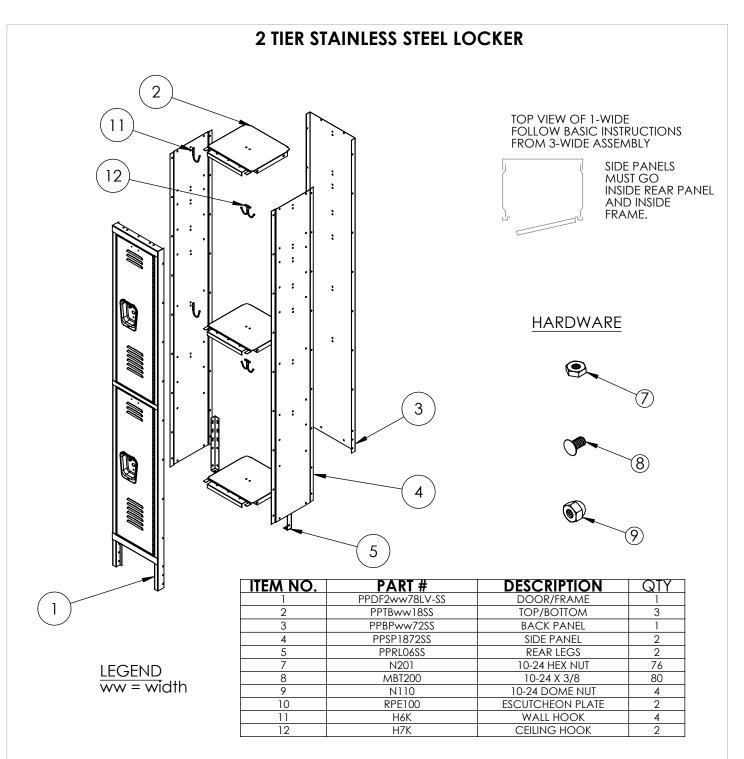
vww.Hallowell-List.com 866-566-0500



MODEL NUMBER COMPANY NAME & CONTACT PERSON PURCHASE DATE WHERE THE PRODUCT WAS PURCHASED DECSRPTION OF PART(S) NEEDED & PART NUMBER(S) AS SHOWN IN PARTS LIST

IF REQUESTING PARTS BY TELEPHONE, ASK FOR CUSTOMER SERVICE & PROVIDE THE ABOVE INFORMATION.





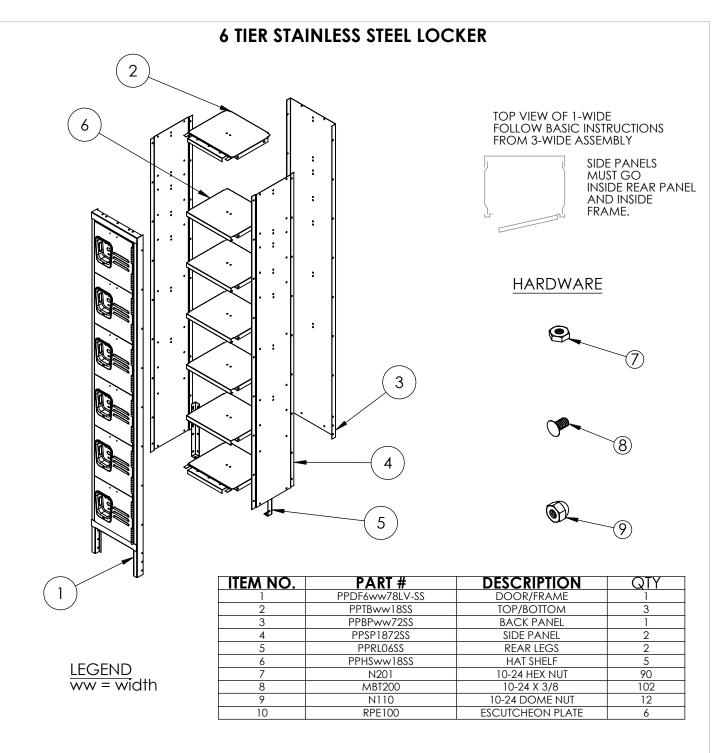
HALLOWELL MAKES EVERY EFFORT TO ENSURE THAT ALL UNITS SHIP COMPLETE. HOWEVER, SHOULD YOUR UNIT CONTAIN MISSING OR DAMAGED PARTS, REPLACEMENTS MAY BE OBTAINED FROM HALLOWELL. TO OBTAIN PARTS, FOLLOW THESE INSTRUCTIONS:

PROVIDE THE FOLLOWING:

MODEL NUMBERCOMPANY NAME & CONTACT PERSONPURCHASE DATEWHERE THE PRODUCT WAS PURCHASEDDESCRIPTION OF PART(S) NEEDED & PART NUMBER(S) AS SHOWN IN PARTS LIST

IF REQUESTING PARTS BY TELEPHONE, ASK FOR CUSTOMER SERVICE & PROVIDE THE ABOVE INFORMATION.





HALLOWELL MAKES EVERY EFFORT TO ENSURE THAT ALL UNITS SHIP COMPLETE. HOWEVER, SHOULD YOUR UNIT CONTAIN MISSING OR DAMAGED PARTS, REPLACEMENTS MAY BE OBTAINED FROM HALLOWELL. TO OBTAIN PARTS, FOLLOW THESE INSTRUCTIONS:

**PROVIDE THE FOLLOWING:** 

MODEL NUMBERCOMPANY NAME & CONTACT PERSONPURCHASE DATEWHERE THE PRODUCT WAS PURCHASEDDECSRPTION OF PART(S)NEEDED & PART NUMBER(S) AS SHOWN IN PARTS LIST

IF REQUESTING PARTS BY TELEPHONE, ASK FOR CUSTOMER SERVICE & PROVIDE THE ABOVE INFORMATION.



