HOME TEAM LOCKER ASSEMBLY INSTRUCTIONS

General Instructions

- 1. Check material received against the packing list. Check the number of packages received and then check the contents of each package.
- 2. Check the material received for damage. If damage has occurred, secure a "damage notation" from the carrier
- 3. Identify each part as it is unpacked and put like parts together as close as possible to the working area where they are to be assembled.
- 4. Be careful to use the correct hardware as specified in the assembly instructions.

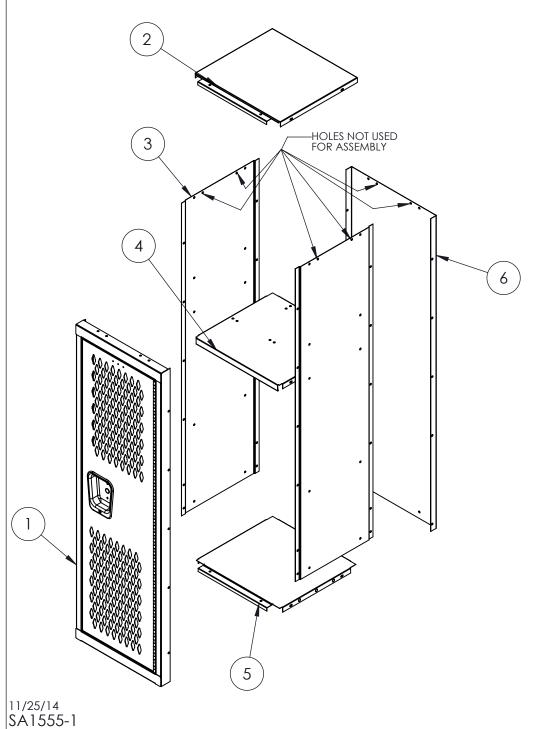
CAUTION

In the interest of safety, all lockers must be securely anchored to the floor and/or wall. For safety, handle all components carefully and wear work gloves when assembling lockers. Install all units plumb and tighten all hardware securely. Retain instructions for future reference.



866-566-0500 info@Hallowell-List.com www.Hallowell-List.com

HOME TEAM LOCKER ASSEMBLY INSTRUCTIONS - HTL151548-1



| PACKAGE CONTENTS | | | |
|------------------|--------------|---------------------|------|
| ITEM NO. | PART# | DESCRIPTION | QTY. |
| 1 | KDHF1548-1DP | FRAME/DOOR ASSY. | 1 |
| 2 | HTLC1515 | TOP | 1 |
| 3 | KP1548-HKL | SIDE | 2 |
| 4 | KH1515 | HAT SHELF | 1 |
| 5 | KS1515-HKL | BOTTOM | 1 |
| 6 | KR1548-HKL | REAR | 1 |
| 7 | MBT200 | 3/8" SLOTLESS BOLTS | 46 |
| 8 | N201 | HEX NUTS | 44 |
| 9 | N110 | DOME HEX NUT | 2 |
| 10 | RPE100 | ESCUTCHEON PLATE | 1 |
| 11 | H5K | SINGLE HOOK | 2 |
| 12 | H7K | DOUBLE HOOK | 1 |



















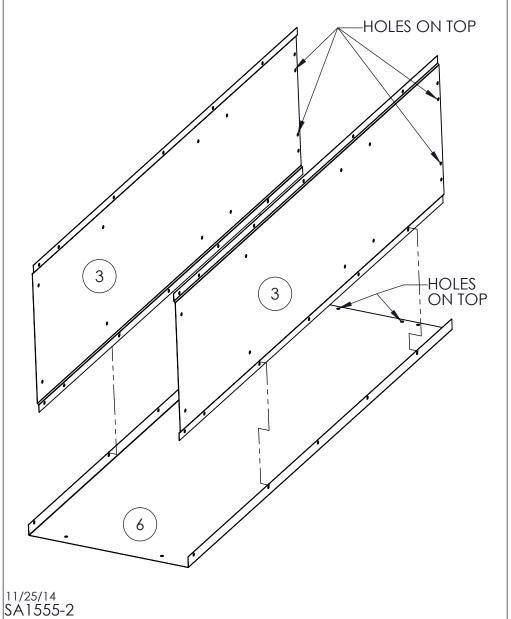




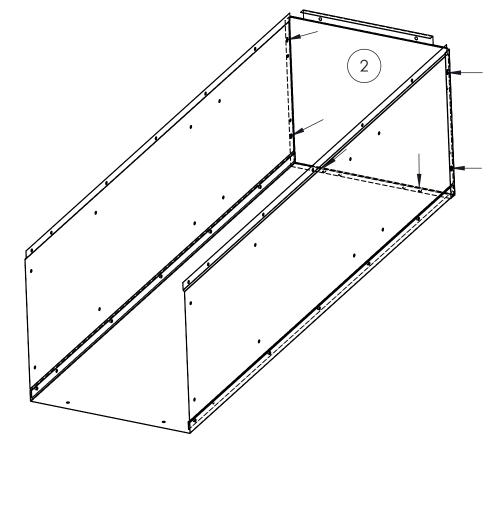


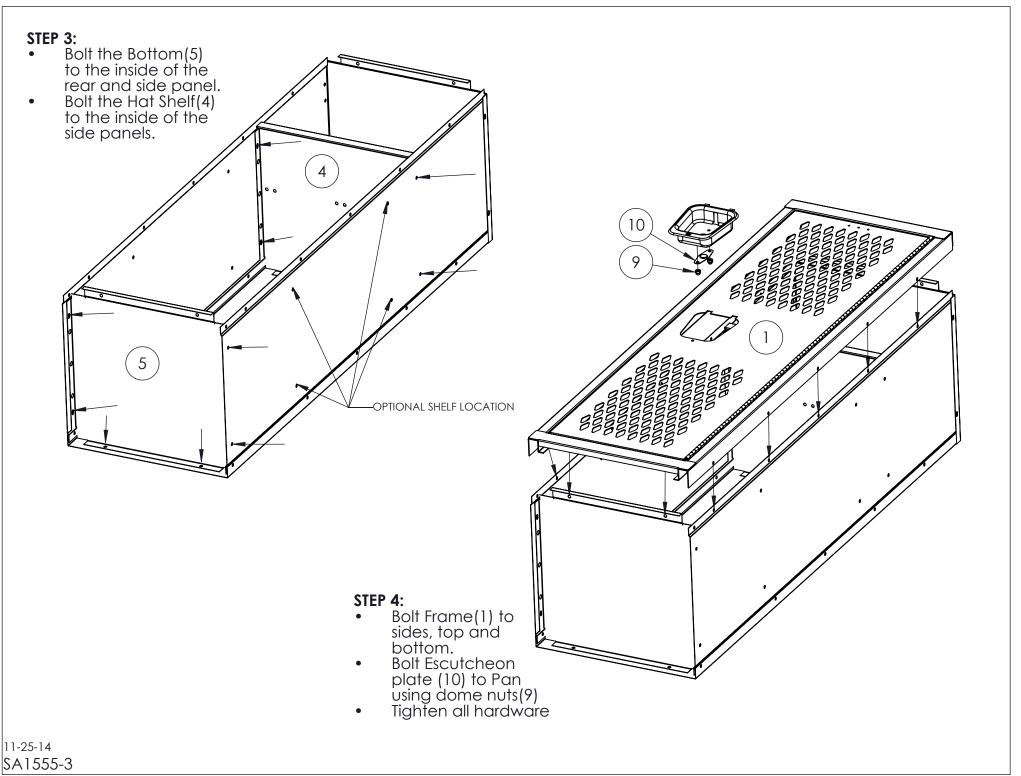
STEP 1:

- Lay the rear panel on the floor. Bolt side panels(3) to the inside of the rear panel(6).



STEP 2:
Bolt top(2) to the outside of the rear and side panels,





PERSONALIZE Your New Locker



For just \$10, recieve an authentic engraved locker name plate!

HOW TO ORDER

- Fill out all information below
- E-mail completed form to Sales@Hallowell-List.com or fax to 407-464-3610

| Name to be engraved: | (max. 10 letters) |
|-----------------------|---|
| Shipping information: | Billing information: |
| Name: | ☐ MASTERCARD ☐ VISA |
| Address: | Card Number: |
| | Exp. Date: Security Code: |
| , | Cardholder Name: |
| Phone: | Signature: |
| | Authorized Amount: \$10.00 (includes shipping and handling) |



Toll Free: 866-566-0500 www.Hallowell-List.com